

# JAG Team Insights

## JAG Fixed Income Thematic Insights: Q4 2024

Total reading time = 2 minutes

#### Don't Miss the Trees for the Forest

Clients often ask us which corporate sectors, credit tiers, or tenors of the yield curve our team finds attractive. These are reasonable questions routinely addressed by fixed income managers. We tend to reframe the premise when asked ourselves. Rather than assigning outlooks to categorized segments, we prefer to identify those segments where we see investment opportunity and to highlight overlapping traits among recent purchases. To some, this may appear to be a question of semantics, or it may seem that these answers should be equivalent; however, the original question assumes a certain level of nuance, and, to us, the distinction is important.

These traits — sector, credit quality, and position on the curve (including duration) — do greatly influence prices. We certainly assess our own holdings within this framework. However, many of our competitors allocate tactically around these risk factors, over- or underweighting specific segments based on short-term trends or top-down analyses. By contrast, our portfolio exposures seldom translate into categorical "likes" or "dislikes." Differentiation at the security level is paramount to our process.

To understand why, one must first recognize the unique concentration of JAG's fixed income strategies. Our portfolios typically comprise 40 to 50 individual positions while the universe of intermediate bonds contains more than 5,000 corporate issues and 1,000 or so Treasury and agency bonds. The benchmark indices are also heavily skewed toward the largest issuers, with thousands of individual securities essentially amounting to rounding error. For us, this means each of our roughly equal-weighted positions represents a significant deviation from the benchmark. These high active weights magnify the differences between our holdings and any aggregated segments they belong to.

Additionally, bonds have significant differentiation within conventional segments. Wide price dispersion (i.e., differences in yield) exists between bonds even after controlling for many risk factors. This is likely common knowledge, but its extent is perhaps not well known. We contend that, excepting some investment professionals and regular market participants,

most mainstream investors have not experienced this phenomenon first-hand. Admittedly, the variance in expected returns in fixed income is less captivating to many audiences than that in equities, but with focused position weights and prudent selection we can compound these excess return opportunities over time.

The exhibits below depict outstanding bond issues in the intermediate corporate bond universe as of November 29th. Each dot represents a single bond issue, and we narrow the focus to highlight certain segments. Extreme outliers have been excluded to improve visibility. Through this lens, it becomes apparent how one's opinion of an individual bond can easily differ from one's overall opinion of the various groups and categories it falls under.

Exhibit 1: Intermediate investment-grade corporates (excludes extreme outliers)

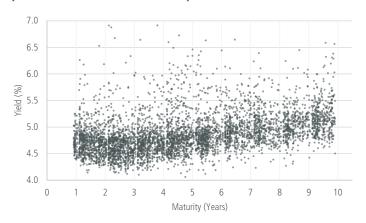


Exhibit 2: Financial sector issues in green

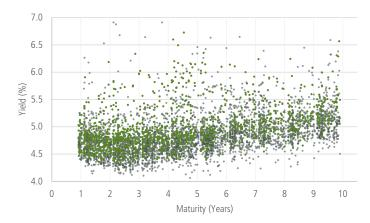


Exhibit 3: Single-A rated issues in blue

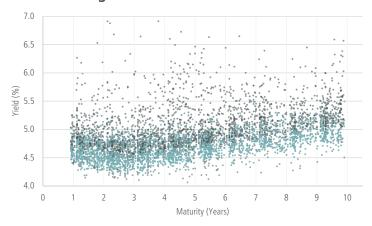


Exhibit 4: Single-A rated, financial sector issues in yellow

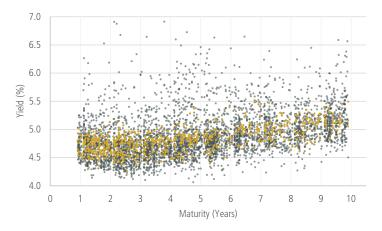
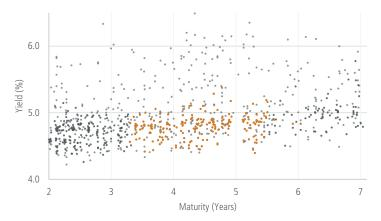


Exhibit 5: Single-A financials only; those with 3 to 5 years of duration in orange



Source: Bloomberg Finance LP, JAG Capital Management

In the final exhibit, we apply a rather narrow combination of parameters: single-A rated issues in the financial sector having 3 to 5 years of duration. As illustrated, an investor still has myriad issues to choose from — 202 to be exact — with

a roughly 1% gap between the highest- and lowest-yielding issues in the group.

Importantly, higher-yielding issues should not be presumed to be attractive on a risk-adjusted basis. Many factors, including issuer fundamentals, specific bond features, and liquidity, can explain the market's discounting of these bonds. One may also determine that none of these bonds are appropriately priced, either based on each bond's own merit or because better opportunities exist elsewhere.

Returning to our original premise, we believe the question of which segments are attractive belies an approach that may be common but is not our own. JAG's philosophy is to surveil the full opportunity set, continuously searching for high-conviction ideas worthy of meaningfully sized positions. We find this approach to be well-suited to our philosophy of focusing on credit selection and fundamental research.

JAG's Fixed Income Research Team

#### Disclosures

This report was prepared by the staff of JAG Capital Management, LLC, an SEC-registered investment adviser. The information herein was obtained from various sources including but not limited to FactSet, Bloomberg, Reuters, Standard & Poor's, ChatGPT, and the United States Bureau of Labor Statistics, and believed to be reliable; however, we do not guarantee its accuracy or completeness. The information in this report is given as of the date indicated. We assume no obligation to update this information, or to advise on further developments relating to securities discussed in this report. The opinions expressed are those of the adviser listed above as of the date of this report and are subject to change without notice. The opinions of individual representatives may not be those of the Firm. Additional information is available upon request.

The information contained in this document is prepared and circulated for general information only. It does not address specific investment objectives, or the financial situation and the particular needs of any recipient. Investors should not attempt to make investment decisions solely based on the information contained in this communication as it does not offer enough information to make such decisions and may not be suitable for your personal financial circumstances. You should consult with your financial professional prior to making such decisions. For institutional investors: JAG Capital Management, LLC, has a reasonable basis to believe that you are capable of evaluating investment risks independently, both in general and with regard to particular transactions or strategies. For institutions who disagree with this statement, please contact us immediately. Past performance should not be considered indicative of future performance. Any investment contains risk including the risk of total loss.

This document does not constitute an offer, or an invitation to make an offer, to buy or sell any securities discussed herein. J.A. Glynn & Co., JAG Capital Management, LLC, and its affiliates, directors, officers, employees, employee benefit programs and discretionary client accounts may have a position in any securities listed herein.

A Veteran Owned Business (VOB) is a business owned, (51% ownership or greater) by a Veteran who has met the definition of a veteran. The following represents the criteria that the National Veteran Business Development Council (NVBDC) uses in determining ownership:

Ownership: Fifty-one percent ownership by a Veteran or Veterans. The applicant must share in all risk and profits commensurate with their ownership interest

Control and Management: Proof of active management of the business. Veteran must possess the power to direct or cause to direct the management and policies of the business.

Contribution of Expertise and Capital: Contribution of capital and/or expertise by Veteran owner(s) to acquire their ownership interest shall be real and substantial and be in proportion of the interest acquired

Independence: The Veteran owner(s) shall have the ability to perform in their area of specialty/expertise without substantial reliance on non-Veteran-owned businesses.

### **About JAG**

JAG Capital Management (JAG) actively invests for institutions and individuals in highly selective, customizable, and nimble equity and fixed income strategies. JAG is a boutique, independent, employee-owned investment management firm in St. Louis.



1610 Des Peres Road, Suite 120



